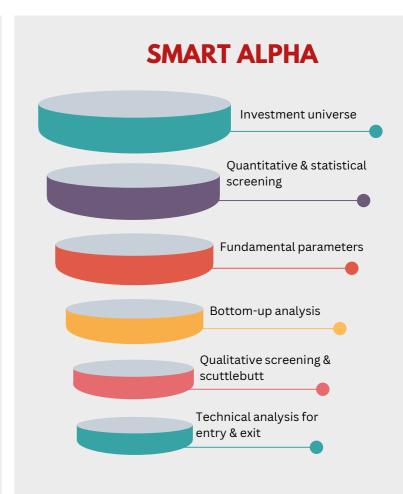


Investment Framework

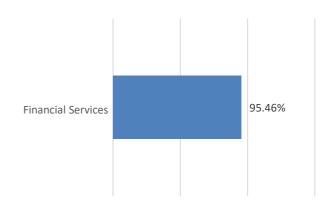




TOP 10 PORTFOLIO HOLDING


EQUITY SECTOR ALLOCATION

Security Name	% of Net Asset
ICICI Bank Ltd.	20.86%
HDFC Bank Ltd.	20.65%
State Bank of India	11.09%
Axis Bank Ltd.	10.50%
Kotak Mahindra Bank Ltd.	8.43%
Creditaccess Grameen Ltd.	3.42%
Bajaj Holdings & Investment Ltd.	3.25%
Union Bank of India	2.54%
IndusInd Bank Ltd.	2.45%
The New India Assurance Company Ltd.	2.36%





MEET THE TEAM



Kanishk Kapur Director & CIO



Anuj Kapil Fund Manager-Equity

Scheme Features

Inception Date - May 22, 2012



Monthly AUM

Monthly Avg AUM Month End AUM INR **10.37** Cr. INR 10.65 Cr.

Sharpe Ratio 0.58

Sortino Ratio 1.16

Sortino Ratio > Sharpe Ratio Less volatility on the downside

For further information about other scheme features please visit the website: https://www.taurusmutualfund.com

Riskometer Scheme Indices Taurus Banking & Financial Services Fund An open ended equity scheme investing in stocks Moderate Moderate belonging to Banking & Financial Services (BFSI) sector This product is suitable for Investors who are seeking* • Long term capital appreciation • Investment in equity & equity related instruments of companies from Banking & Financial sector Investors understand that their Risk-O-Meter - BSE Bankex TRI principal will be at very high risk

"Source: ICRA

January | 2025

Taurus Asset Management Co. Ltd. 3rd Floor, 301-304, Chandravillas Co-op Premises Society Ltd., AML Centre 2, 8 Mahal Industrial Estate, Off. Mahakali Caves Road, Andheri East, Mumbai-400093

^{*}Investors should consult their financial advisers if in doubt about whether the product is suitable for them.