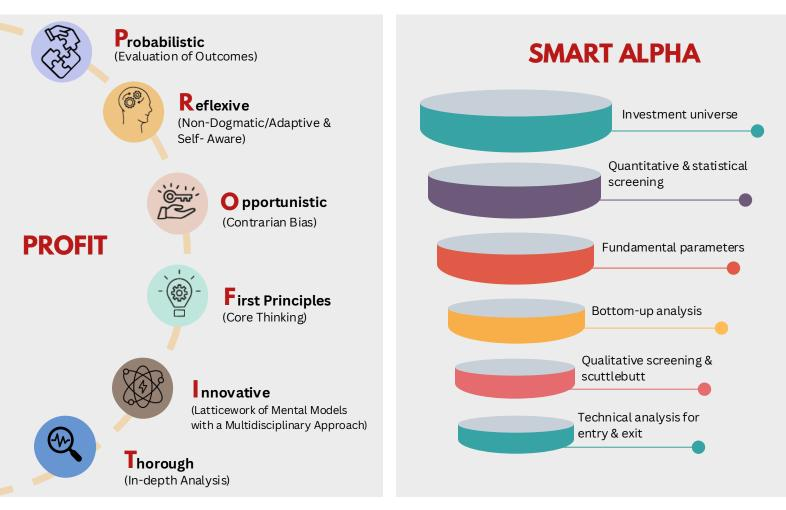
TAURUS FLEXI FLEXI CAP FUND (An open-ended

dynamic equity scheme investing across large cap, mid cap, small cap stocks)

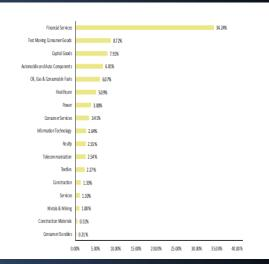


**Investment Framework** -



Security Name	% of Net Asset
HDFC Bank Ltd.	9.91%
Mahindra & Mahindra Ltd.	4.99%
ICICI Bank Ltd.	4.77%
ITC Ltd.	4.52%
Axis Bank Ltd.	4.28%
KEI Industries Ltd.	3.70%
Coal India Ltd.	2.85%
State Bank of India	2.71%
DLF Ltd.	2.55%
Kotak Mahindra Bank Ltd.	2.52%

### EQUITY SECTOR ALLOCATION





#### **MEET THE TEAM**



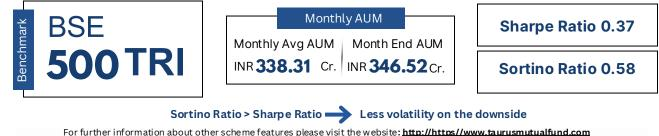
Kanishk Kapur **Director & CIO** 



Anuj Kapil Fund Manager-Equity

### **Scheme Features**

Inception Date - January 29, 1994



Name of the Scheme	Riskometer Scheme #	Riskometer Scheme Indices
aurus Flexi Cap Fund n open-ended dynamic equity cheme investing across large cap, mid cap, mall cap stocks	John as Moderate High	10 Noderate High
his product is suitable for Investors who are seeking* Long term capital appreciation	RISKOMETER	RISKOMETER
Investment in equity & equity related instruments - flexi-cap in nature	Investors understand that their principal will be at very high risk	Risk-O-Meter - BSE 500 TRI

Ap ril 2025

Taurus Asset Management Co. Ltd. 3rd Floor, 301-304, Chandravillas Co-op Premises Society Ltd., AML Centre 2, 8 Mahal Industrial Estate, Off. Mahakali CavesRoad, Andheri East, Mumbai-400093

#### Invest in Values, Grow with Ethics, Put Your Money Where Your MORALS Are.

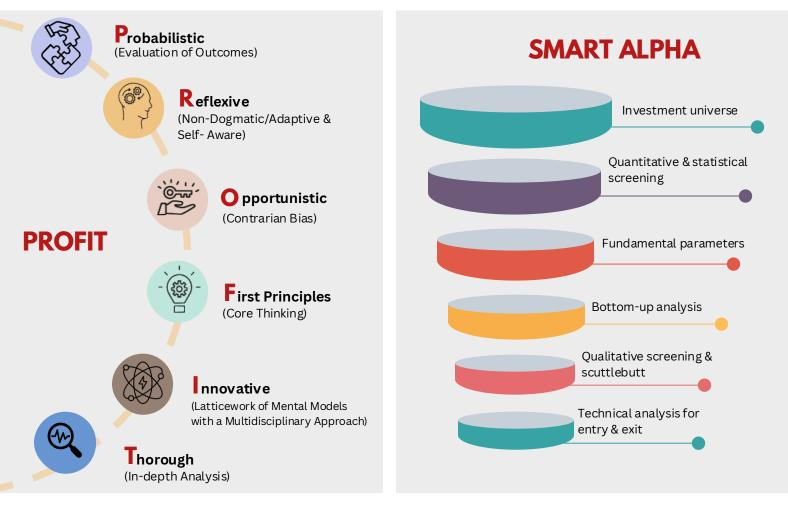




# TAURUS ETHICAL FUND

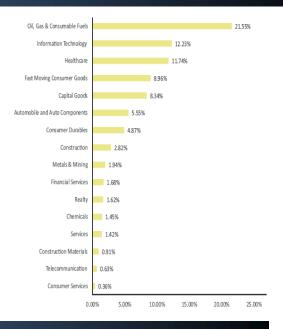
(An open-ended equity scheme with investment in stocks from BSE 500 Shariah Index universe.)

## Investment Framework



#### EQUITY SECTOR ALLOCATION

Security Name	% of Net Asset
Reliance Industries Ltd.	10.07%
Narayana Hrudayalaya Ltd.	3.99%
Tata Consultancy Services Ltd.	3.75%
Infosys Ltd.	3.65%
Polycab India Ltd.	3.26%
Mahindra & Mahindra Ltd.	3.11%
Asian Paints Ltd.	2.89%
Bharat Petroleum Corporation Ltd.	2.71%
Oil & Natural Gas Corporation Ltd.	2.70%
Hindustan Unilever Ltd.	2.53%





#### MEET THE TEAM



Director & CIO



**Anuj Kapil** Fund Manager-Equity



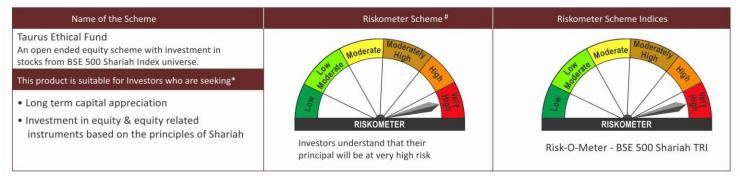
Scheme Features

December | 2024



#### Sortino Ratio > Sharpe Ratio 🔶 Less volatility on the downside

For further information about other scheme features please visit the website: https://www.taurusmutualfund.com



\*Investors should consult their financial advisers if in doubt about whether the product is suitable for them.

<sup>#</sup>Source : ICRA

April 2025

Taurus Asset Management Co. Ltd. 3rd Floor, 301-304, Chandravillas Co-op Premises Society Ltd.,AML Centre 2, 8 Mahal Industrial Estate,Off. Mahakali CavesRoad, Andheri East, Mumbai-400093

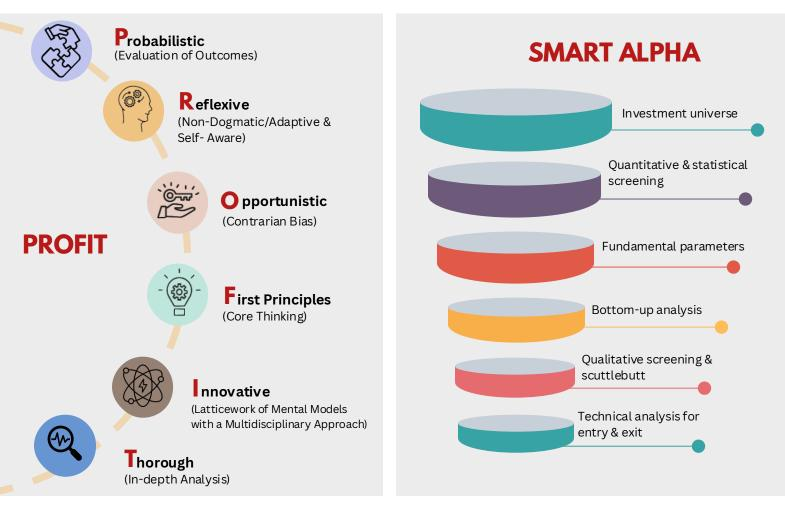


# Taurus Mid Cap Fund

(An open-ended equity scheme predominantly investing in mid-cap stocks)

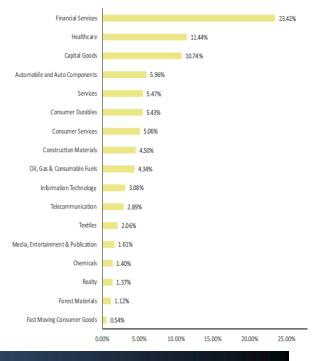
> Elephants are Slow, Mice can get Squashed, but Lions roar all the way!

### **Investment Framework**



#### EQUITY SECTOR ALLOCATION

Security Name	% of Net Asset
Aurobindo Pharma Ltd.	4.21%
Bank Of India	3.86%
Dalmia Bharat Ltd.	3.56%
AU Small Finance Bank Ltd.	3.53%
Aditya Birla Capital Ltd.	3.43%
Hindustan Petroleum Corporation Ltd.	3.26%
Container Corporation of India Ltd.	3.22%
Voltas Ltd.	3.04%
The Federal Bank Ltd.	3.01%
Inox Wind Energy Ltd.	2.89%





#### MEET THE TEAM



Kanishk Kapur **Director & CIO** 

#### Inception Date - September 5, 1995

Benchmark



Anuj Kapil Fund Manager-Equity

#### **Scheme Features**



Hemanshu Srivastava Fund Manager-Equity



For further information about other scheme features please visit the website: https://www.taurusmutualfund.com



\*Investors should consult their financial advisers if in doubt about whether the product is suitable for them.

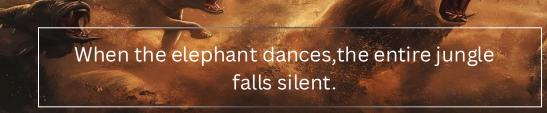
April 2025

Taurus Asset Management Co. Ltd. 3rd Floor, 301-304, Chandravillas Co-op Premises Society Ltd., AML Centre 2, 8 Mahal Industrial Estate, Off. Mahakali CavesRoad, Andheri East, Mumbai-400093

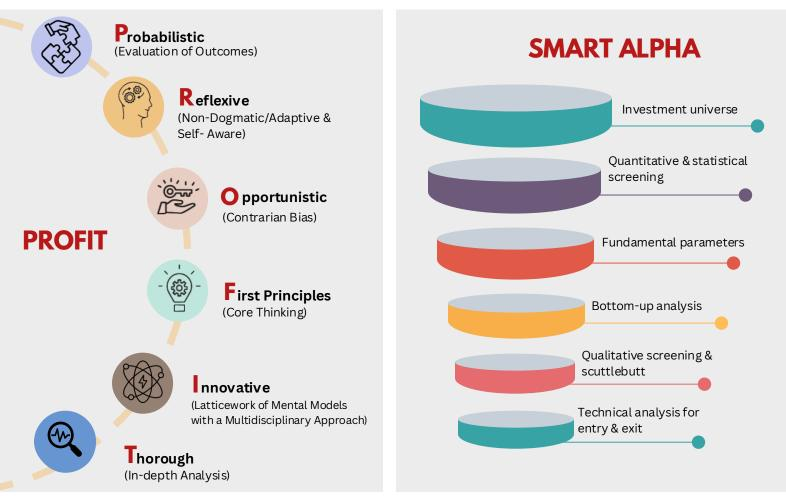


# TAURUS LARGE CAP FUND

(An open-ended equity scheme predominately investing in large cap stocks)

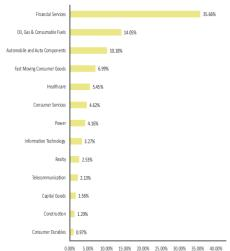


## Investment Framework —



Security Name	% of Net Asset
HDFC Bank Ltd.	8.56%
ICICI Bank Ltd.	6.59%
Mahindra & Mahindra Ltd.	5.75%
State Bank of India	5.34%
Reliance Industries Ltd.	4.69%
Indian Oil Corporation Ltd.	4.68%
ITC Ltd.	4.35%
Eternal Ltd.	4.01%
Power Grid Corporation of India Ltd.	3.68%
Axis Bank Ltd.	3.66%

#### **EQUITY SECTOR ALLOCATION**





#### **MEET THE TEAM**



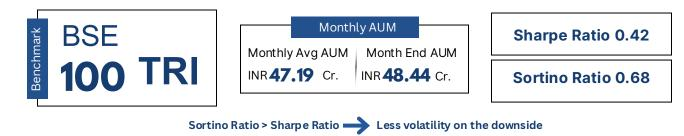
Kanishk Kapur **Director & CIO** 



Anuj Kapil Fund Manager-Equity

**Scheme Features** 

Inception Date - February 28, 1995

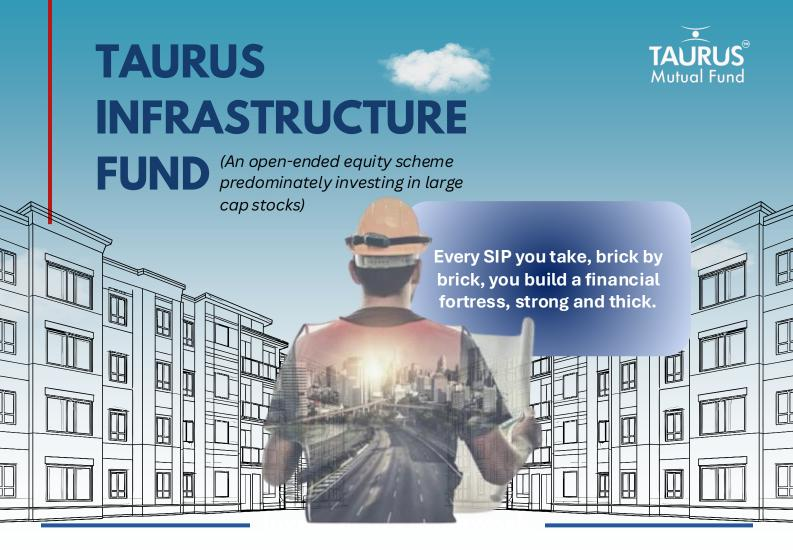


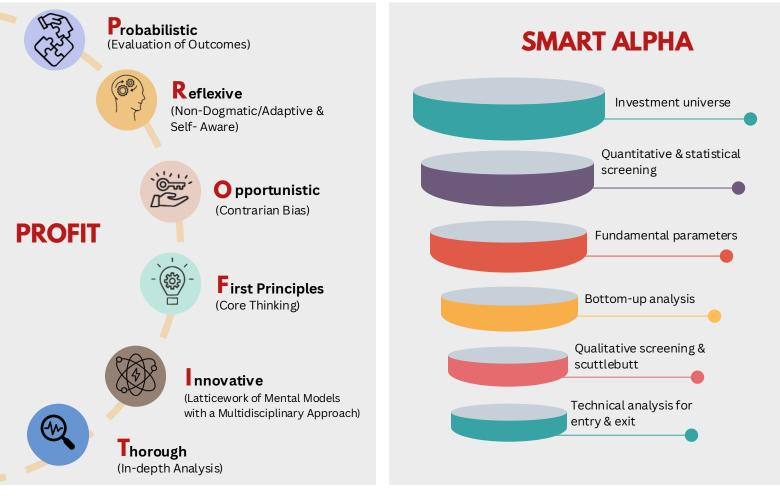
For further information about other scheme features please visit the website: http://https//www.taurusmutualfund.com



April 2025

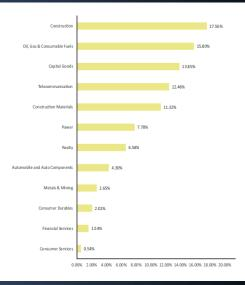
Taurus Asset Management Co. Ltd. 3rd Floor, 301-304, Chandravillas Co-op Premises Society Ltd., AML Centre 2, 8 Mahal Industrial Estate, Off. Mahakali CavesRoad, Andheri East, Mumbai-400093





#### **EQUITY SECTOR ALLOCATION**

Security Name	% of Net Asset
Bharti Airtel Ltd.	10.39%
Reliance Industries Ltd.	8.68%
Larsen & Toubro Ltd.	6.53%
AFCONS Infrastructure Ltd.	5.14%
Chemtech Industrial Valves Ltd.	3.76%
Ultratech Cement Ltd.	3.71%
DLF Ltd.	3.41%
Tarc Limited	3.17%
Grasim Industries Ltd.	3.16%
NTPC Ltd.	3.10%





#### **MEET THE TEAM**



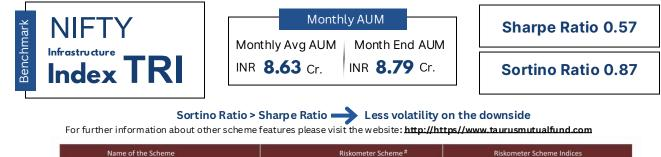
Kanishk Kapur Director & CIO



**Anuj Kapil** Fund Manager-Equity

#### **Scheme Features**

Inception Date - March 05, 2007



Riskometer Scheme #	Riskometer Scheme Indices
Nuderate High	Noderate Moderate
1000 1000 1000 1000 1000 1000 1000 100	a see the second
RISKOMETER	RISKOMETER
Investors understand that their principal will be at very high risk	Risk-O-Meter - Nifty Infrastructure Index TR
	RISKOMETER

Ap ril 2025

Taurus Asset Management Co. Ltd. 3rd Floor, 301-304, Chandravillas Co-op Premises Society Ltd.,AML Centre 2, 8 Mahal Industrial Estate,Off. Mahakali CavesRoad, Andheri East, Mumbai-400093



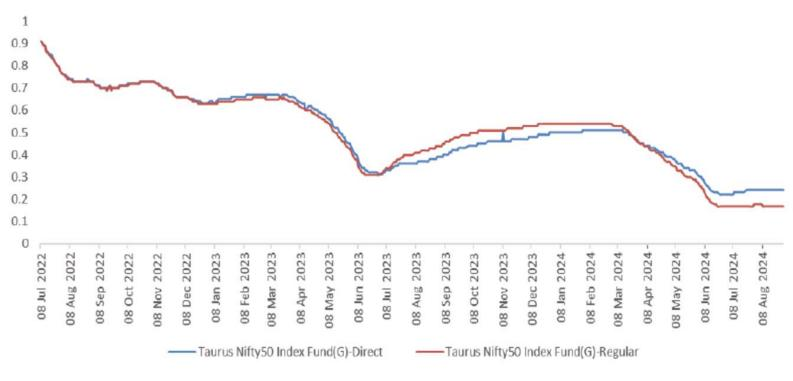
# TAURUS NIFTY 50 INDEX FUND

(An open-ended scheme replicating / tracking Nifty 50 index)



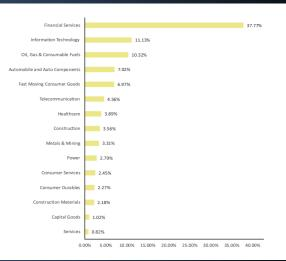
Your low-cost ticket to market-leading returns

Nifty 50 Index Fund Daily tracking error for past 2 years.



Security Name	% of Net Asset
HDFC Bank Ltd.	13.31%
ICICI Bank Ltd.	9.17%
Reliance Industries Ltd.	8.66%
Infosys Ltd.	4.92%
Bharti Airtel Ltd.	4.56%
ITC Ltd.	3.61%
Larsen & Toubro Ltd.	3.56%
Tata Consultancy Services Ltd.	3.21%
Axis Bank Ltd.	3.08%
Kotak Mahindra Bank Ltd.	2.96%

#### **EQUITY SECTOR ALLOCATION**





#### MEET THE TEAM



Kanishk Kapur Director & CIO



**Anuj Kapil** Fund Manager-Equity

**Scheme Features** 

Inception Date - June 19, 2010

NIFTY	Month Monthly Avg AUM	Nonth End AUM	Sharpe Ratio 0.38
50 TRI	INR <b>5.40</b> Cr.	INR <b>5.59</b> Cr.	Sortino Ratio 0.76
Sortino For further information about other	Ratio > Sharpe Ratio =		
Name of the Scheme	seneme reactives piease vis	Riskometer Scheme #	Riskometer Scheme Indices
Taurus Nifty 50 Index Fund An open ended scheme replicating / tracking Nifty 50 index.	M Mo	derate Moderately High	Noderate Moderately High
An open ended scheme replicating / tracking	Low tale	derate Moderately High Yoy	Some Moderate Madarater High
An open ended scheme replicating / tracking Nifty 50 index.	eking*	derate Moderater High	Noderate Moderate

\*Investors should consult their financial advisers if in doubt about whether the product is suitable for them.

Source : ICRA

Ap ril 2025

Taurus Asset Management Co. Ltd. 3rd Floor, 301-304, Chandravillas Co-op Premises Society Ltd.,AML Centre 2, 8 Mahal Industrial Estate,Off. Mahakali CavesRoad, Andheri East, Mumbai-400093

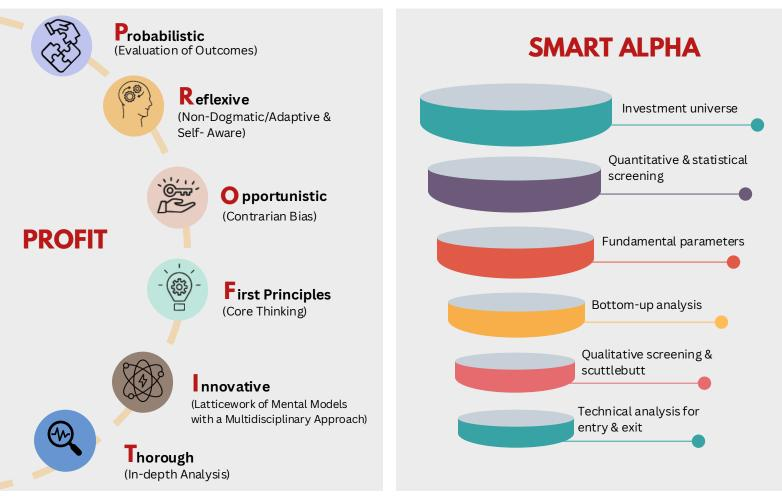


# TAURUS BANKIN<mark>G & FINANCIAL</mark> SERVICE<mark>S FUND</mark>

(An open ended equity scheme in stocks belonging to Banking & Financial Services (BFSI) sector.)

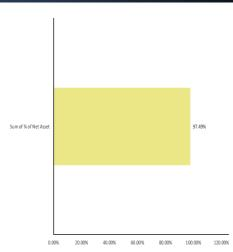


### **Investment Framework**



Security Name	% of Net Asset
ICICI Bank Ltd.	21.54%
HDFC Bank Ltd.	21.26%
Axis Bank Ltd.	11.46%
State Bank of India	10.28%
Kotak Mahindra Bank Ltd.	8.88%
Creditaccess Grameen Ltd.	3.11%
Bajaj Holdings & Investment Ltd.	3.06%
Union Bank of India	2.51%
The New India Assurance Company Ltd.	2.03%
Jio Financial Services Ltd.	1.95%

#### **EQUITY SECTOR ALLOCATION**



#### **MEET THE TEAM**



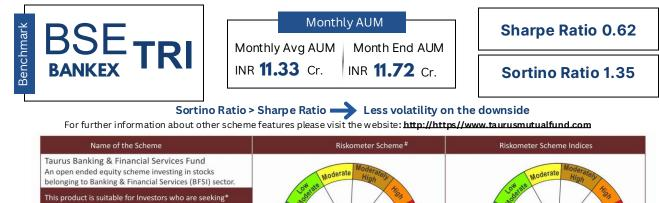
Kanishk Kapur Director & CIO



**Anuj Kapil** Fund Manager-Equity

### **Scheme Features**

Inception Date - May 22, 2012





\*Investors should consult their financial advisers if in doubt about whether the product is suitable for them.

Source : ICRA

RISKOMETER

Risk-O-Meter - BSE Bankex TRI

Ap ril 2025

Taurus Asset Management Co. Ltd. 3rd Floor, 301-304, Chandravillas Co-op Premises Society Ltd.,AML Centre 2, 8 Mahal Industrial Estate,Off. Mahakali CavesRoad, Andheri East, Mumbai-400093

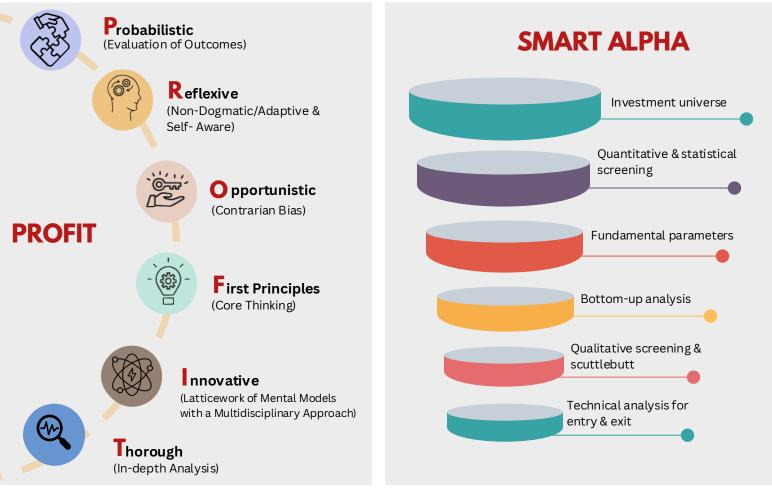


# **TAURUS ELSS TAX SAVER FUND**

(An open ended equity linked saving scheme with a statutory lock-in of 3 years and tax benefit)

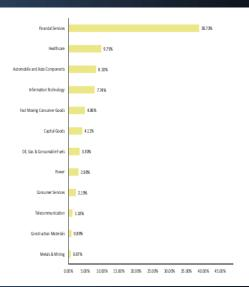
Short on lock-in, long on gains, in this world, nothing is free except ELSS tax saving.

#### **Investment Framework**



#### **EQUITY SECTOR ALLOCATION**

Security Name	% of Net Asset
HDFC Bank Ltd.	10.48%
Bajaj Holdings & Investment Ltd.	8.17%
ICICI Bank Ltd.	7.83%
Narayana Hrudayalaya Ltd.	5.39%
ITC Ltd.	4.48%
Axis Bank Ltd.	4.47%
HBL Engineering Ltd.	4.10%
Punjab National Bank	3.41%
Coal India Ltd.	3.30%
Power Grid Corporation of India Ltd.	2.98%



# 11511

#### MEET THE TEAM



Kanishk Kapur Director & CIO



**Anuj Kapil** Fund Manager-Equity

#### **Scheme Features**

Inception Date - March 31, 1996

BSE	Monthly AUM Monthly Avg AUM Month End AUM	Sharpe Ratio 0.81
500 TRI	INR <b>74.84</b> Cr. INR <b>75.96</b> Cr.	Sortino Ratio 1.32
	Ratio > Sharpe Ratio 🔶 Less volatility	
	P Ratio > Sharpe Ratio > Less volatility er scheme features please visit the website: http://ht Riskometer Scheme #	
For further information about othe	er scheme features please visit the website: http://ht Riskometer Scheme #	<u>tps//www.taurusmutualfund.com</u>
For further information about othe Name of the Scheme Taurus ELSS Tax Saver Fund An open ended equity linked saving scheme with a statutory lock in of 3 years and tax benefit This product is suitable for Investors who are seek	er scheme features please visit the website: http://ht Riskometer Scheme #	rtps://www.taurusmutualfund.com Riskometer Scheme Indices
For further information about othe Name of the Scheme Taurus ELSS Tax Saver Fund An open ended equity linked saving scheme with a statutory lock in of 3 years and tax benefit	er scheme features please visit the website: http://ht Riskometer Scheme #	rtps://www.taurusmutualfund.com Riskometer Scheme Indices

Risk-O-Meter - BSE 500 TRI

\*Investors should consult their financial advisers if in doubt about whether the product is suitable for them.

"Source : ICRA

Ap ril 2025

Taurus Asset Management Co. Ltd. 3rd Floor, 301-304, Chandravillas Co-op Premises Society Ltd.,AML Centre 2, 8 Mahal Industrial Estate,Off. Mahakali CavesRoad, Andheri East, Mumbai-400093

Investors understand that their

principal will be at very high risk